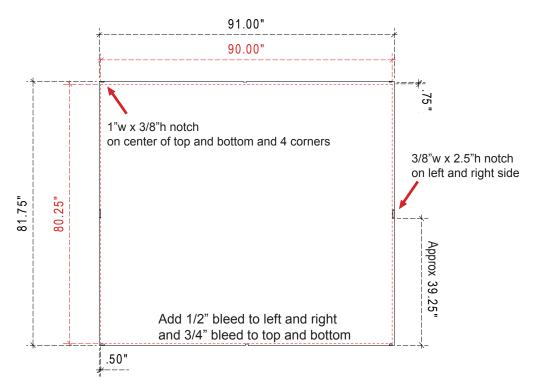


#### Backwall Tension Fabric Graphic (Included)



**Finished Size:** 91"w x 81.75"h **Live Area:** 90"w x 80.25"h

Sew 1/2" hook Velcro into front perimeter

**Product Name:** VK-1229

Process: Colossus 8-Color

Material: Poly Knit 9

**Effective Date:** 09/20/13



## Sacagawea **Straight Canopy** Structure Dims VK-1229

**NOTE:** Graphic files must be @ 150 dpi Finished Size. DO NOT send Flattened Files. Production can not manipulate the content, proportion or color of these files.

Single Sided: NO Double Sided: YES

# **Fabric Option**

Knit 9 Unprinted Twill

#### **Print/Cut Size**

115" (w) X 38" (h) 114" (w) X 38" (h)

#### Final Size

114" (w) X 19" (h) 113" (w) X 19" (h)

# **Zipper Length**

113.25" 113.25"

# **Sewing Instructions:**

Zipper sewn across top. Seam sides using a 1/2" seam. Test hang on frame. **Product Name:** VK-1229

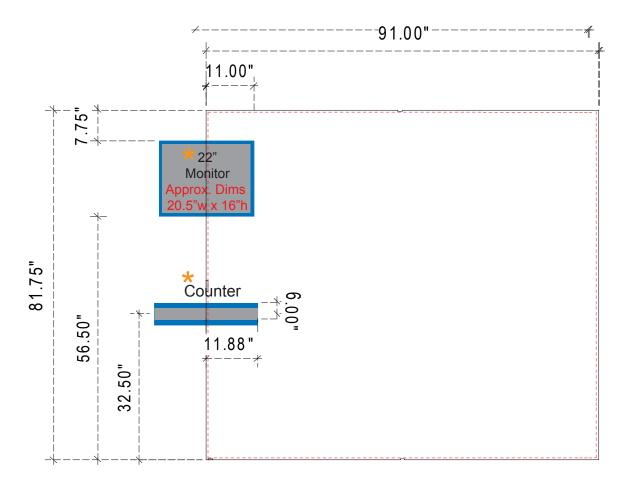
**Process:** See Below

Material: See Below

**Effective Date:** 09/20/13







**Blue Area** indicates 3/4" bleed area around the counter and the monitor

Monitors can be positioned on left or right side of 10ft unit.

around the counter and the monitor

**NOTE:** When adding Monitors and Counters to the Sacagawea unit, portions of the graphic will be covered. Please design graphic layout according to suggested locations.

-See Header Graphic Dims for header locations.

**NOTE:** These dimensions are for graphic layout purposes. Graphic needs to be cut and test fitted to Sacagawea frame.

Process: Colossus 8-Color

Material: Poly Knit 9

**Effective Date:** 09/20/13





**Product Name: VK-1229** 

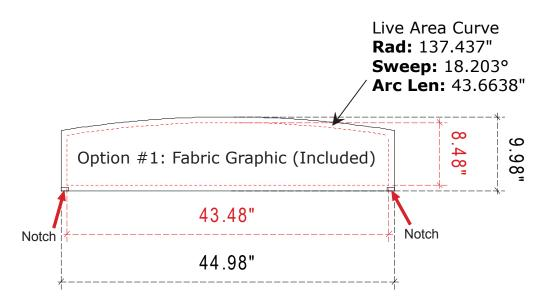
**Process:** Colossus 8-Color/

Direct Print

Material: 1/8" Sintra

**Effective Date:** 09/20/13

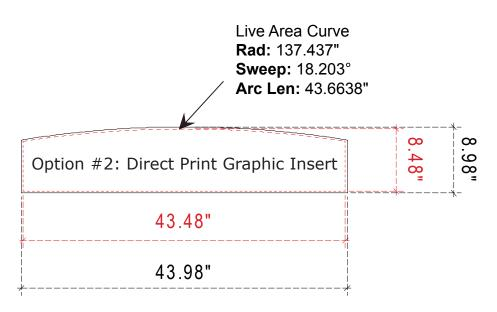
# Header Fabric Graphic



**Finished Size:** 44.98"w x 9.98"h **Live Area:** 43.48"w x 8.48"h

Add 3/4" bleed around perimeter Sew 1/2" Velcro into front perimeter

# 1/4" Direct Print Header Graphic



**Finished Size:** 43.98"w x 8.98"h **Live Area:** 43.48"w x 8.48"h

Add 1/4" bleed around perimeter



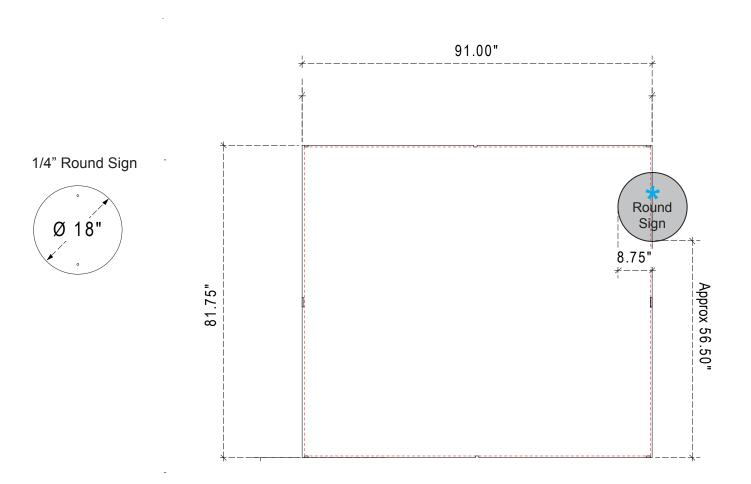


**Product Name:** VK-1229

**Process:** Direct Print

Material: 1/4" Sintra or Plex

**Effective Date:** 09/20/13



**NOTE:** When using headers with the Sacagawea unit a portion of the graphic will be covered. Please design graphic layout according to desired header shape and location.

**NOTE:** These dimensions are for graphic layout purposes. Graphic needs to be cut and test fitted to Sacagawea frame.





**Product Name:** VK-1229

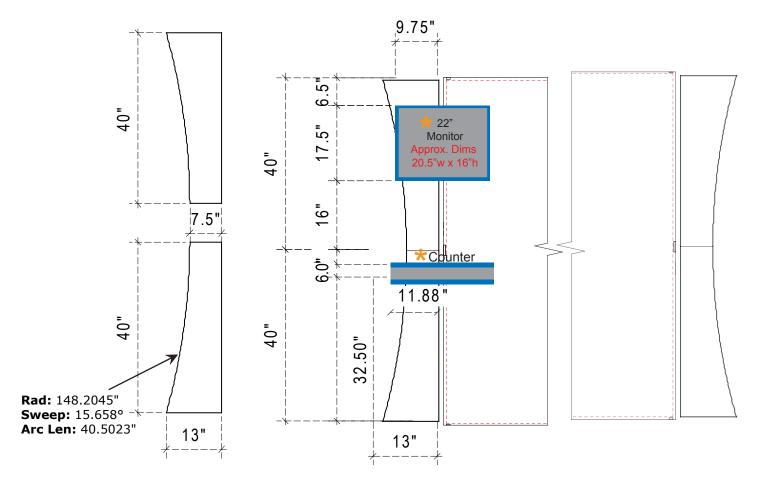
**Process:** Direct Print

Material: 1/8" Sintra or Plex

**Effective Date:** 09/20/13

## A small portion of your graphic(s) may be hidden by monitor and counter. Please use these diagrams to position your graphics correctly.

Convex Wing for P-Series 20' Unit includes (2) Bottom Panels and (2) Upper Panels



**NOTE:** These dimensions are for graphic layout purposes. Graphic needs to be cut and test fitted to Sacagawea frame.





Sacagawea Pedestal Insert Dims VK-1229 Model MOD-1243

**Product Name:** VK-1229

**Process:** Direct Print

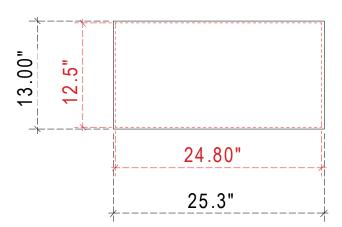
Material: See Below

**Effective Date:** 09/20/13

**NOTE:** Graphic files must be @ 150 dpi Finished Size. DO NOT send Flattened Files. Production can not manipulate the content, proportion or color of these files.

#### **Pedestal Front Insert**

Material: 1/8" Sintra

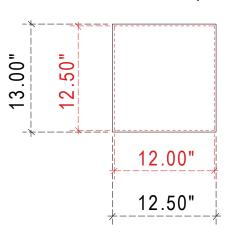


Finished Size: 25.3"w x 13"h Graphic live area: 24.8"w x 12.5"h

Add 1/4" bleed around perimeter

#### **Pedestal Side Insert**

Material: 1/4" Sintra



Finished Size: 12.5"w x 13"h Graphic live area: 12"w x 12.5"h

Add 1/4" bleed around perimeter